The bridge to possible

Data sheet Cisco public

# Cisco Catalyst 9124AX Series Access Points

© 2021 Cisco and/or its affiliates. All rights reserved.

Page 1 of 19

# Contents

Secure infrastructure	4
Cisco DNA support	5
Product specifications	5
Licensing	18
Warranty information	18
Cisco environmental sustainability	18
Cisco Services	18
Cisco Capital	18
Smart Account	19

The Cisco Catalyst 9124AX Series outdoor access points are next-generation Wi-Fi 6 access points encased in a rugged and robust design that service providers and enterprises can easily deploy.





With the emergence of high-density networks and the Internet of Things (IoT), we are more dependent on wireless networks than ever before. An increasing number of devices connect to the network every year, ranging from high-performance client devices to low-bandwidth IoT devices. The Cisco<sup>®</sup> Catalyst<sup>®</sup> 9124AX Series outdoor access points provide a seamless experience, with high scaling and unmatched performance in diverse network deployments. Going beyond the Wi-Fi 6 (802.11ax) standard, the Catalyst 9124AX Series provides integrated security, resiliency, and operational flexibility as well as increased network intelligence.

The Catalyst 9124AX Series offers flexible deployment options for service providers and enterprise networks that need the fastest links possible for mobile, outdoor clients (smartphones, tablets, and laptops), and wireless backhaul. With options for internal or external antennas, the 9124AX Series gives network operators the flexibility to balance their desired wireless coverage with their need for easy deployment.

The Catalyst 9124AX Series access points, paired with the Cisco Digital Network Architecture (Cisco DNA), are enterprise-class products that will address both your current and future needs. They are the first step in updating your network to take better advantage of all of the features and benefits that Wi-Fi 6 provides.

Feature	Benefits
Wi-Fi 6 (802.11ax)	The IEEE 802.11ax emerging standard, also known as High-Efficiency Wireless (HEW) or Wi-Fi 6, builds on 802.11ac. It delivers a better experience in typical environments with more predictable performance for advanced applications such as 4K or 8K video, high-density, high-definition collaboration apps, all-wireless offices, and IoT. Wi-Fi 6 is designed to use both the 2.4-GHz and 5-GHz bands, unlike the 802.11ac standard.
Uplink/downlink OFDMA	Orthogonal Frequency-Division Multiple Access (OFDMA)-based scheduling splits the bandwidth into smaller frequency allocations called Resource Units (RUs), which can be assigned to individual clients in both the downlink and uplink directions to reduce overhead and latency.

#### Table 1. Features and benefits

Feature	Benefits
Uplink/downlink MU-MIMO technology	Supporting two spatial streams, multiuser multiple-input multiple-output (MU-MIMO) enables access points to split spatial streams between client devices to maximize throughput.
BSS coloring	Spatial reuse (also known as Basic Service Set [BSS] coloring) allows the access points and their clients to differentiate between BSSs, thus permitting more simultaneous transmissions.
Target Wake Time	A new power-saving mode called Target Wake Time (TWT) allows the client to stay asleep and to wake up only at prescheduled (target) times to exchange data with the access point. This offers significant energy savings for battery-operated devices, up to 3 to 4 times the savings achieved by 802.11n and 802.11ac.
Cisco RF ASIC	Cisco RF ASIC is a fully integrated Software-Defined Radio (SDR) that can perform advanced RF spectrum analysis and delivers features such as Cisco CleanAir <sup>®</sup> , Wireless Intrusion Prevention System (wIPS), FastLocate, and Dynamic Frequency Selection (DFS).
Bluetooth <sup>®</sup> 5	Integrated Bluetooth Low Energy (BLE) 5 radio enables location-based use cases such as asset tracking, wayfinding, and analytics.
Multigigabit Ethernet support	Provides uplink speeds of 2.5G, 1G, and 100M. All speeds are supported on Category 5e cabling for an industry first, as well as 10GBASE-T (IEEE 802.3bz) cabling.

For more details about Wi-Fi 6, see Cisco's technical white paper on Wi-Fi 6.

For more details about Catalyst 9124AX Series feature support, see Cisco's Feature Matrix on Wi-Fi 6.

For product ordering instructions, see <u>The Wireless Ordering Guide with Cisco DNA Subscription Licenses</u> document.

# Secure infrastructure

**Trustworthy systems built with Cisco Trust Anchor Technologies** provide a highly secure foundation for Cisco products. With the Cisco Catalyst 9100 Access Points, these technologies enable assurance of hardware and software authenticity for supply chain trust and strong defense against man-in-the-middle attacks that compromise software and firmware. Trust Anchor capabilities include:

- Image signing
- Secure Boot
- Cisco Trust Anchor module

#### **Cisco DNA support**

Pairing the Catalyst 9124AX Series Access Points with Cisco DNA allows for a total network transformation. Cisco DNA allows you to truly understand your network with real-time analytics, quickly detect and contain security threats, and easily provide networkwide consistency through automation and virtualization. The Catalyst 9124AX Series supports SD-Access, Cisco's leading enterprise architecture.

Working together, the Catalyst 9124AX Series and Cisco DNA offer such features as:

- Cisco DNA Spaces
- Cisco Identity Services Engine
- Cisco DNA Analytics and Assurance

The result? Your network stays relevant, becomes digital ready, and is the lifeblood of your organization.

Note: For information about Cisco DNA, refer to Cisco DNA.

#### **Product specifications**

#### Table 2. Specifications

Item	Specification					
Part numbers	Cisco Catalyst 9124AX Series Access Points: Outdoor environments, with internal antennas					
	C9124AXI-x: Cisco Catalyst 9124AX Series (internal omnidirectional antenna)					
	C9124AXD-x: Cisco Catalyst 9124AX Series (internal directional antenna)					
	• C9124AXE-x: Cisco Catalyst 9124AX Series (External antenna) - Available second half 2021					
	Note: C9124AXE-x unavailable until Summer calendar year 2021.					
	<b>Note:</b> Catalyst 9124AXI-x and 9124AXD-x initially available in US and Canada only. Worldwide availability set for Summer, calendar year 2021.					
	Regulatory domains: (x = regulatory domain)					
	Customers are responsible for verifying approval for use in their individual countries. To verify approval and to identify the regulatory domain that corresponds to a particular country, visit <u>https://www.cisco.com/go/aironet/compliance</u> .					
	Not all regulatory domains have been approved. As they are approved, the part numbers will be available on the Global Price List and/or regional price lists.					
	Cisco Wireless LAN Services					
	AS-WLAN-CNSLT: Cisco Wireless LAN Network Planning and Design Service					
	AS-WLAN-CNSLT: Cisco Wireless LAN 802.11n Migration Service					
	AS-WLAN-CNSLT: Cisco Wireless LAN Performance and Security Assessment Service					
Software	Catalyst 9124AXI, 9124AXD					
	Cisco IOS <sup>®</sup> XE Software Release 17.5.1 or later					
Supported wireless LAN controllers	Cisco Catalyst 9800 Series Wireless Controllers					

Item	Specification
802.11n version 2.0 (and related) capabilities	<ul> <li>4x4 MIMO with four spatial streams</li> <li>Maximal Ratio Combining (MRC)</li> <li>802.11n and 802.11a/g</li> <li>20- and 40-MHz channels</li> <li>PHY data rates up to 890 Mbps (40 MHz with 5 GHz and 20 MHz with 2.4 GHz)</li> <li>Packet aggregation: Aggregate MAC Protocol Data Unit (A-MPDU) (transmit and receive), Aggregate MAC Service Data Unit (A-MSDU) (transmit and receive)</li> <li>802.11 Dynamic Frequency Selection (DFS)</li> <li>Cyclic Shift Diversity (CSD) support</li> </ul>
802.11ac	<ul> <li>4x4 downlink MU-MIMO with four spatial streams</li> <li>MRC</li> <li>802.11ac beamforming</li> <li>20-, 40-, 80- and 80+80-MHz channels</li> <li>PHY data rates up to 3.47 Gbps (160 MHz with 5 GHz)</li> <li>Packet aggregation: A-MPDU (transmit and receive), A-MSDU (transmit and receive)</li> <li>802.11 DFS</li> <li>CSD support</li> <li>WPA3 support</li> </ul>
802.11ax	<ul> <li>4x4 uplink/downlink MU-MIMO with four spatial streams</li> <li>Uplink/downlink OFDMA</li> <li>TWT</li> <li>BSS coloring</li> <li>MRC</li> <li>802.11ax beamforming</li> <li>20-, 40-, 80-, and 80+80-MHz channels</li> <li>PHY data rates up to 5.38 Gbps (160 MHz with 5 GHz and 20 MHz with 2.4 GHz)</li> <li>Packet aggregation: A-MPDU (transmit and receive), A-MSDU (transmit and receive)</li> <li>802.11 DFS</li> <li>CSD support</li> <li>WPA3 support</li> <li>WPA3-Enterprise 192 support</li> </ul>
Integrated antenna	Catalyst 9124AXI • 2.4 GHz: Peak gain 7 dBi, internal antenna, omnidirectional • 5 GHz: Peak gain 7 dBi, internal antenna, omnidirectional • BLE Antenna Gain: 5 dBi Catalyst 9124AXD • 2.4 GHz: Peak gain 9 dBi, internal antenna, directional • 5 GHz: Peak gain 9 dBi, internal antenna, directional • BLE Antenna Gain: 4 dBi
Interfaces	Catalyst 9124AXI, 9124AXD • 1x 100/1000/2500 BASE-T (Ethernet) uplink interface • 1x Gigabit Ethernet SFP

Item	Specification							
	• 1x 10/100/1000	BASE-T (Ethe	ernet) downlink	c interface				
	<ul> <li>Supports PoE output (802.3af compliant PSE) if C9124AX powered from one of the following         <ul> <li>UPOE or 802.3bt inline power source (Switch or Power Injector)</li> <li>DC input (with external power supply rated ≥ 60W)</li> </ul> </li> <li>Management console port (RJ-45)</li> </ul>							
Indicators	Status LED indication	ates boot loac	ler status, asso	ociation sta	tus, operating st	atus, boo	t loader v	varnings
Dimensions (W x L x H)	<ul> <li>Access point (wi</li> <li>9124AXI, 912</li> </ul>			x 3.2 in. (2	25.9 x 23.3 x 8.1	cm)		
Weight	<b>9124AXI, 9124AX</b> • 6.5 lb. (2.9 kg)	(D						
Input power requirements	and AIR-	3bt PoE++, Cisco PWRINJ-60RGD2 or supports 802.3	2=	al PoE				
	ΡοΕ	Radio 0 SS	Radio 1 SS	Radio 2 SS	Multigigabit	SFP	1G PHY	PoE O/P
	.3af	Disabled	Disabled	n/a	1G	Ν	Ν	Ν
	.3at	2x2	2x2	n/a	1G	Ν	Υ	Ν
	.3bt/UPOE/DC	4x4	4x4	n/a	2.5G	Υ	Υ	Υ
Environmental	<ul> <li>Catalyst 9124AXI, 9124AXD</li> <li>Nonoperating (storage) temperature: -40° to 185°F (-40° to 85°C)</li> <li>Nonoperating altitude test: 17,000 ft (5182 m)</li> <li>Operating temperature: -40° to 149°F (-40° to 65°C) with no solar loading, -40° to 131°F (-40° to 55°C) with solar loading</li> <li>Operating altitude test: 17,000 ft (5182 m)</li> <li>Operating humidity: 0% to 100% (condensing)</li> <li>IEC 60529 Ingress Rating: IP66/IP67</li> <li>Wind resistance up to 100 mph (161 km/h) sustained winds and 165 mph (266 km/h) wind gusts</li> <li>Icing protection: MIL-STD-810F,13mm 13mm (0.5 in.)</li> <li>Corrosion: NEMA 250-2008 (600 hrs. salt, 1200 hrs. mixed gas)</li> <li>Solar radiation: EN 60068-2-5 (1120 W/m2)</li> <li>Vibration: MIL-STD-810, Method 514.4</li> </ul>							
Available transmit power settings (max/min)	<b>2.4 GHz</b> • 30 dBm (1W) • -4 dBm (0.4 mW)				<b>5 GHz</b> • 30 dBm (1W) • -4 dBm(0.4 mW)			
Regulatory domains	Note: <b>Customers are responsible for verifying approval for use in their individual</b> <b>countries. To verify approval and to identify the regulatory domain that corresponds</b> <b>to a particular country, visit <u>https://www.cisco.com/go/aironet/compliance</u> For information about regulatory domain support, refer to the <u>Cisco Regulatory Domain</u></b>							

Item	Specification							
	White Paper.							
Compliance	<ul> <li>Safety:</li> <li>IEC 60950-1/IEC 60950-22</li> <li>IEC 62368-1</li> <li>EN 60950-1/EN 60950-22</li> <li>EN 62368-1</li> <li>AS/NZS 60950.1/AS/NZS 62368.1</li> <li>UL 60950-1/ UL 60950-22</li> <li>UL 62368-1</li> <li>CAN/CSA-C22.2 No. 60950-1/ 60950-22</li> <li>CAN/CSA-C22.2 No. 60950-1/ 60950-22</li> <li>CAN/CSA-C22.2 No. 62368-1</li> <li>Emissions:</li> <li>CISPR 32 (rev. 2015)</li> <li>EN 55032 (rev. 2015+A11:2020)</li> <li>EN61000-3-2 (rev. 2019)</li> <li>EN61000-3-3 (rev. 2013+A1:2019)</li> <li>KS C 9610-3-2:2020</li> <li>KS C 9610-3-3:2020</li> <li>KS C 9610-3-3:2020</li> <li>KS C 9610-3-3:2020</li> <li>AS/NZS CISPR 32 Class B (rev. 2015)</li> <li>47 CFR FCC Part 15B</li> <li>ICES-003, Issue 7</li> <li>VCCI-CISPR 32 : 2016</li> <li>CNS (rev. 13438)</li> <li>KS C 9832:2019</li> <li>QCVN 118:2018/BTTTT</li> <li>Immunity:</li> <li>CISPR 24 (rev. 2010)</li> <li>EN 55035: 2017</li> <li>QCVN (TCVN 7317:2003)</li> <li>KS C 9835:2019</li> <li>EN 301 489-1 (v2.2.3 2019-11)</li> <li>EN 301 489-1 (v3.2.4 2020-09)</li> <li>QCVN 112:2017/BTTTT</li> <li>KS X 3126:2020</li> <li>KS X 3126:2020</li> </ul>	<ul> <li>Radio:         <ul> <li>EN 300 328 (v2.2.2 2019-07)</li> <li>EN 301 893 (v2.1.1)</li> <li>AS/NZS 4268 (rev. 2017)</li> <li>47 CFR FCC Part 15C, 15.247, 15.407</li> <li>RSP-100</li> <li>RSS-GEN</li> <li>RSS-247</li> <li>China regulations SRRC</li> <li>LP0002 (rev 2020)</li> <li>Japan Std. 33a, Std. 66, and Std. 71</li> <li>QCVN (54:2020/BTTTT)</li> <li>QCVN (55:2013/BTTTT)</li> </ul> </li> <li>RF safety:         <ul> <li>EN 50385 (rev. Aug 2017)</li> <li>ARPANSA</li> <li>AS/NZS 2772 (rev. 2016)</li> <li>47 CFR Part 1.1310 and 2.1091</li> <li>RSS-102 (2015)</li> </ul> </li> <li>IEEE standards:         <ul> <li>IEEE 802.3</li> <li>IEEE 802.3ae</li> <li>IEEE 802.11a/b/g/n/ac/ax/h/d/u/k/v/r</li> <li>IEEE 802.15.1/802.15.4</li> </ul> </li> <li>Multimedia:         <ul> <li>Wi-Fi Multimedia (WMM)</li> </ul> </li> <li>Security:             <ul> <li>802.111, Wi-Fi Protected Access 2 (WPA2), WPA, WPA3</li> <li>802.1X/AES/TKIP</li> <li>Extensible Authentication Protocol (EAP) types:                 <ul> <li>EAP-Transport Layer Security (TLS)</li> <li>EAP-Transport Layer Security (TLS)</li> <li>EAP-Transport Layer Security (TLS)</li> <li>EAP-Transport Layer Security (TLS)</li> <li>EAP-Flexible Authentication Protocol (EAP) types:                  <ul> <li>EAP-Transport Layer Security (TLS)</li> <li>EAP-Tinneled TLS (TTLS) or Microsoft Challenge Handshake Authentication Protocol (MSCHAP) v2</li> <li>Protected EAP (PEAP) v0 or EAP-MSCHAP v2</li> <li>EAP-Flexible Authentication via Secure Tunneling (EAP-FAST)</li> <ul></ul></ul></li></ul></li></ul></li></ul>						
Data rate, transmit power, receive sensitivity	For information about data rate, transmit power     (WIP)							

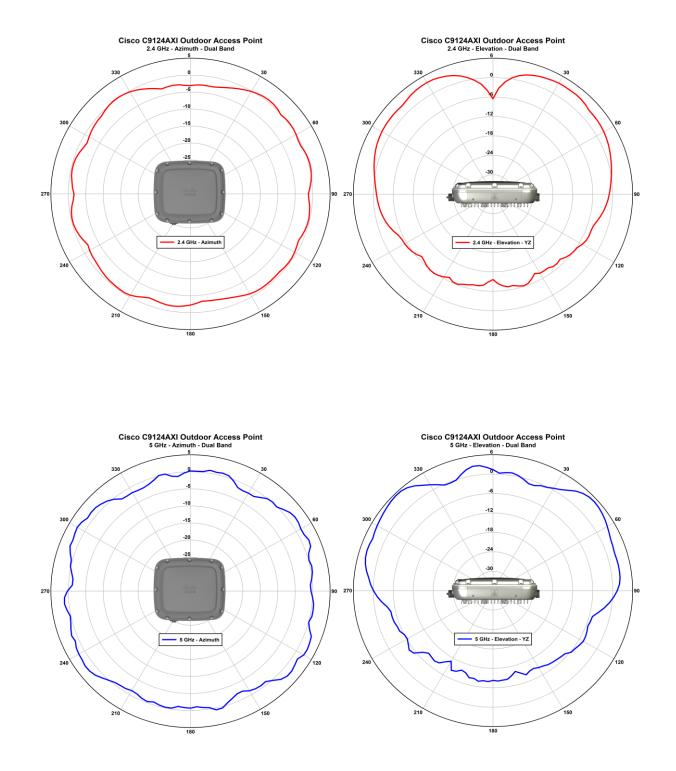
Item	Specific	Specification								
	Transmit power and receive sensitivity									
			2.4-GHz radio		5-GHz radio					
	Spatial	streams	Total TX power (dBm)	RX sensitivity (dBm)	Total TX power (dBm)	RX sensitivity (dBm)				
802.11/11b	_									
1 Mbps	1		30	-102	-	-				
11 Mbps	1		30	-94	-	-				
802.11a/g										
6 Mbps	1		30	-97	30	-99				
24 Mbps	1		30	-89	30	-90				
54 Mbps	1		30	-81	30	-83				
802.11n HT20										
MCS0	1		30	-97	30	-99				
MCS7	1		29	-79	29	-80				
MCS8	2		30	-95	30	-97				
MCS15	2		29	-77	29	-78				
MCS16	3		30	-93	30	-95				
MCS23	3		29	-75	29	-76				
MCS24	4		30	-92	30	-94				
MCS31	4		29	-74	29	-75				
802.11n HT40										
MCS0	1		-	-	30	-97				
MCS7	1		-	-	30	-79				
MCS8	2		-	-	30	-95				
MCS15	2		-	-	30	-77				
MCS16	3		-	-	30	-93				
MCS23	3		-	-	30	-75				
MCS24	4		_	-	30	-92				

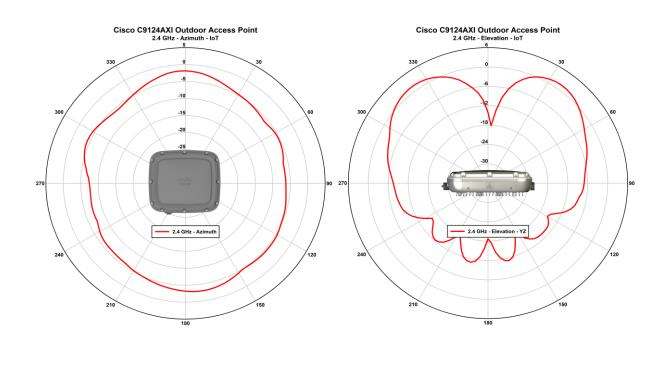
Item	Specification							
MCS31	4		-	-	30	-74		
802.11ac VHT20								
MCS0	1		-	-	30	-99		
MCS8	1		-	-	28	-76		
MCS0	2		-	-	30	-97		
MCS8	2		-	-	28	-74		
MCS9	2		-	-	-	-		
MCS0	3		-	-	30	-95		
MCS8	3		-	-	28	-72		
MCS9	3		-	-	-	-		
MCS0	4		-	-	30	-94		
MCS8	4		-	-	28	-71		
MCS9	4		-	-	-	-		
802.11ac VHT40								
MCS0	1		-	-	30	-96		
MCS8	1		-	-	29	-74		
MCS0	2		-	-	30	-94		
MCS8	2		-	-	29	-72		
MCS9	2		-	-	28	-70		
MCS0	3		-	-	30	-92		
MCS8	3		-	-	29	-70		
MCS9	3		-	-	28	-68		
MCS0	4		-	-	30	-91		
MCS8	4		-	-	29	-69		
MCS9	4		-	-	28	-67		

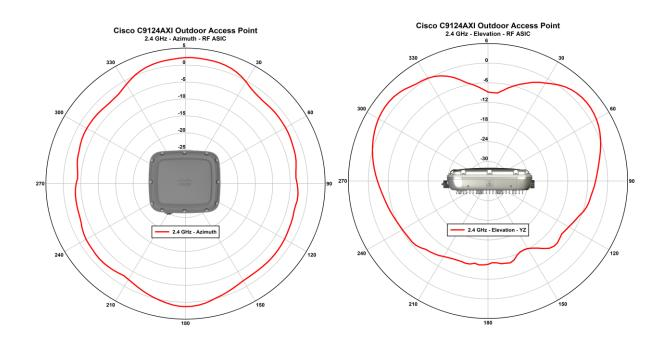
Item	Specific	ation							
02.11ac VHT80									
MCS0	1		-	-		-94			
MCS8	1		-	-	29	-72			
MCS0	2		-	-	30	-92			
MCS8	2		-	-	29	-70			
MCS9	2		-	-	28	-69			
MCS0	3		-	-	30	-90			
MCS8	3		-	-	29	-68			
MCS9	3		-	-	28	-67			
MCS0	4		-	-	30	-89			
MCS8	4		-	-	29	-67			
MCS9	4		-	-	28	-66			
802.11ac VHT160									
MCS0	1		-	-	30	-91			
MCS8	1		-	-	26	-69			
MCS0	2		-	-	30	-89			
MCS8	2		-	-	26	-67			
MCS9	2		-	-	25	-66			
802.11ax HE20									
MCS0	1		30	-97	30	-98			
MCS11	1		26	-69	27	-70			
MCS0	2		30	-95	30	-96			
MCS11	2		26	-67	27	-68			
MCS0	3		30	-93	30	-94			
MCS11	3		26	-65	27	-66			
MCS0	4		30	-92	30	-93			
MCS11	4		26	-64	27	-65			

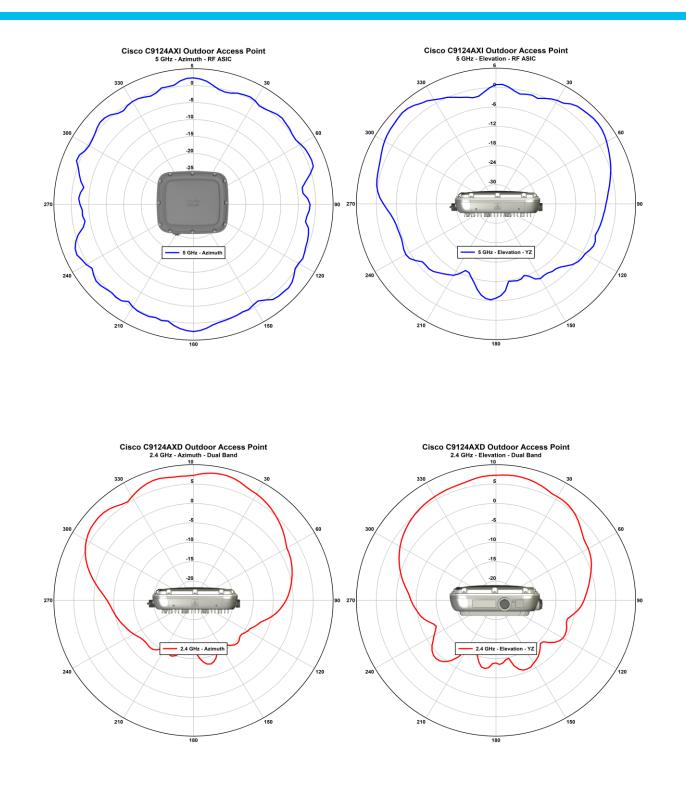
Item	Specification							
802.11ax HE40								
MCS0	1		-	-	30	-95		
MCS11	1		-	-	26	-67		
MCS0	2		-	-	30	-93		
MCS11	2		-	-	26	-65		
MCS0	3		-	-	30	-91		
MCS11	3		-	-	26	-63		
MCS0	4		-	-	30	-90		
MCS11	4		-	-	26	-62		
802.11ax HE80								
MCS0	1		-	-	30	-92		
MCS11	1		-	-	26	-64		
MCS0	2		-	-	30	-90		
MCS11	2		-	-	26	-62		
MCS0	3		-	-	30	-88		
MCS11	3		-	-	26	-60		
MCS0	4		-	-	30	-87		
MCS11	4		-	-	26	-59		
802.11ax HE160								
MCS0	1		-	-	30	-89		
MCS11	1		-	-	25	-61		
MCS0	2		-	-	30	-87		
MCS11	2		-	-	25	-59		

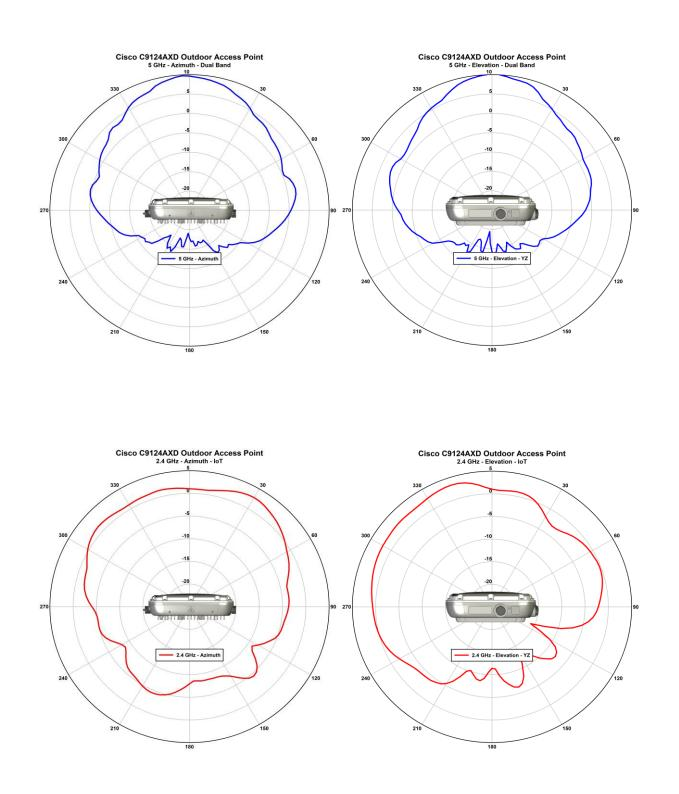
#### **Antenna Pattern**

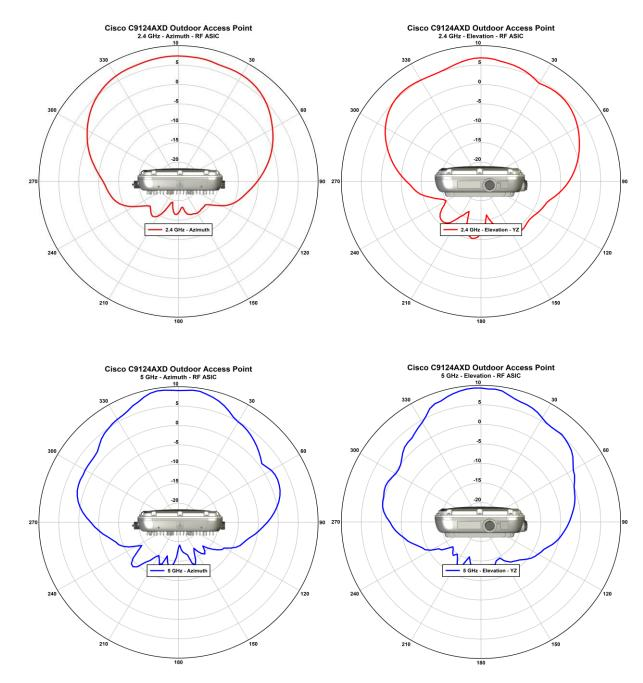














**Note:** For information about feature support, refer to the Cisco Catalyst 9100 Release Notes.

# Licensing

For information about licensing, refer to Cisco Wireless Licensing

# Warranty information

The Cisco Catalyst 9124AX Series Access Points come with a limited lifetime warranty that provides full warranty coverage of the hardware for as long as the original end user continues to own or use the product. The warranty includes 10-day advance hardware replacement and ensures that software media are defect-free for 90 days. For more details, visit <u>https://www.cisco.com/go/warranty</u>.

#### Cisco environmental sustainability

Information about Cisco's environmental sustainability policies and initiatives for our products, solutions, operations, and extended operations or supply chain is provided in the "Environmental Sustainability" section of Cisco's <u>Corporate Social Responsibility</u> (CSR) Report. Reference links to information are below.

Information on product material content laws and regulations: Materials

Information on electronic waste laws and regulations, including products, batteries, and packaging: <u>WEEE compliance</u>

Cisco does not represent, warrant, or guarantee that it is complete, accurate, or up to date. This information is subject to change without notice.

#### **Cisco Services**

With Cisco Services, you can achieve infrastructure excellence faster with less risk. From an initial WLAN readiness assessment to implementation, full solution support, and in-depth training, our services for the Cisco Catalyst 9124AX Series provide expert guidance to help you successfully plan, deploy, manage, and support your new access points. With unmatched networking expertise, best practices, and innovative tools, Cisco Services can help you reduce overall upgrade, refresh, and migration costs as you introduce new hardware, software, and protocols into the network. With a comprehensive lifecycle of services, Cisco experts will help you minimize disruption and improve operational efficiency to extract maximum value from your Cisco DNA-ready infrastructure.

# **Cisco Capital**

#### Flexible payment solutions to help you achieve your objectives

Cisco Capital makes it easier to get the right technology to achieve your objectives, enable business transformation and help you stay competitive. We can help you reduce the total cost of ownership, conserve capital, and accelerate growth. In more than 100 countries, our flexible payment solutions can help you acquire hardware, software, services and complementary third-party equipment in easy, predictable payments. Learn more.

#### Smart Account

Creating Smart Accounts by using the Cisco Smart Software Manager (SSM) enables you to order devices and licensing packages and also manage your software licenses from a centralized website. For more information on Smart Accounts, refer to <u>https://www.cisco.com/go/smartaccounts</u>.

Americas Headquarters

Cisco Systems, Inc. San Jose, CA Asia Pacific Headquarters Cisco Systems (USA) Pte. Ltd. Singapore Europe Headquarters Cisco Systems International BV Amsterdam, The Netherlands

Cisco has more than 200 offices worldwide. Addresses, phone numbers, and fax numbers are listed on the Cisco Website at https://www.cisco.com/go/offices.

Cisco and the Cisco logo are trademarks or registered trademarks of Cisco and/or its affiliates in the U.S. and other countries. To view a list of Cisco trademarks, go to this URL: https://www.cisco.com/go/trademarks. Third-party trademarks mentioned are the property of their respective owners. The use of the word partner does not imply a partnership relationship between Cisco and any other company. (1110R)

Printed in USA